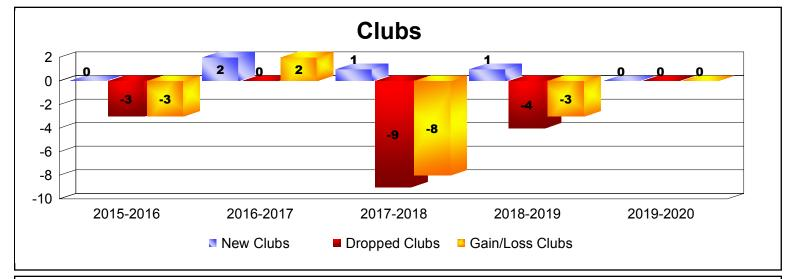
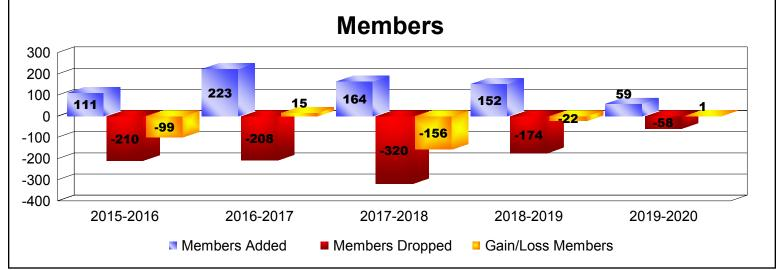
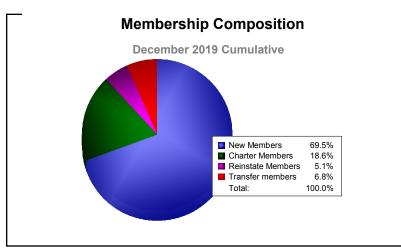
District 31 L

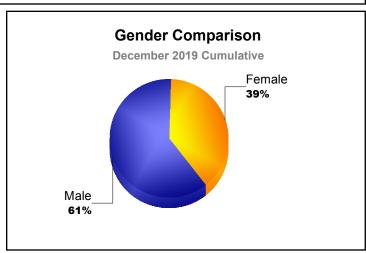
As of December 2019 Cumulative

Year	New Clubs	Dropped Clubs	Gain/ Loss Clubs	New Members	Charter Members	Reinstate Members	Transfer Members	Total Member Added	Total Members Dropped	Gain/ Loss Members
2015-2016	0	-3	-3	101	0	2	8	111	-210	-99
2016-2017	2	0	2	145	67	6	5	223	-208	15
2017-2018	1	-9	-8	116	28	5	15	164	-320	-156
2018-2019	1	-4	-3	98	24	14	16	152	-174	-22
2019-2020	0	0	0	41	11	3	4	59	-58	1
Average	1	-3	-2	100	26	6	10	142	-194	-52









MBR0065 Page 1 of 1 1/6/2020 4:34:28AM